

# **GREAT WAYS TO KEEP YOUR VISION AT BEST & YOUR EYES HEALTHY! AN EDUCATIONAL SERVICE PROVIDED**

# BY: DR. RICHARD C. BUCK, OD, PC

MasterEyeMemphis.com

**"Masters** 

Modern Eyecare"

aster E

\$19.95

#### About Dr. Richard Buck & Master Eye Associates

Team of doctors: Dr. Richard Buck, Dr. Courtney Kessler, Dr. Katherine Brown, Dr. David Halkiades, Dr. Andrey Clarke, Dr. Shermita Mitchell, Dr. Colleen Fischman, Dr. Alexis Grykco,

These doctors and staff at Master Eye Associates continually provide the best service possible and cater to your needs:

You want convenience. We have three locations. Winchester, Poplar Ave & Wolfcreek.

You like to save money. Our fees are very reasonable. How much are your eyes worth anyway?

**You hate to wait.** Same day appointments are available and we schedule our patients to be seen on time. We are efficient enough to handle walk-ins too.

You want it to be easy. We use the latest technology and the most modern equipment to make your visit quick and easy.

You have a busy schedule. We're open SIX DAYS A WEEK!

You enjoy dealing with friendly people. We enjoy our practice and would love to have you become one of the practice members.

You want to wear contacts. We carry an inventory of all types of disposable contact lenses. Many times you can get your contacts the same day. We've fit many patients that were previously told that they could not wear lenses. The contact lens examination fees include the initial exam and prescription for glasses, contact lens evaluation, the fitting, dispensing, trial lenses, solutions, and all follow-up care.

**You want an honest professional you can trust.** Dr. Buck and staff of doctors have many years of experience to help solve your vision problems and accurately prescribe your glasses or contacts. Each doctor commits to over 20 hours of continuing education every year.

Our goal is to provide you with High Definition Vision by using the latest technology and latest ocular nutritional supplements and ultimately our optometric expertise.

### "We Care About Your Eyecare."



#### Dear Friend,

If you ask the average person "Which one of your senses would you least like to lose?" I believe we would all receive the same answer: "My eyesight."

#### Fear of blindness as we age is an almost universal fear.

Butthere is good news - many of the age-related eye disorders such as cataracts, glaucoma and macular degeneration can be prevented! The secrets how are contained in this report!

In this easy to read and implement report, you'll learn:

- How to avoid developing the number one underlying systemic cause of blindness: diabetes
- · How to prevent the serious eye complications of diabetes if you already have it
- What are the **3 best foods** you should eat today to ensure a lifetime of good vision tomorrow
- What are **the early warning signs of eye disease** and how to recognize your risk factors for possible sight threatening conditions
- How to prevent the development of cataracts, glaucoma and macular degeneration
- How to set up your computer properly to minimize eye strain and maximize productivity
- How to choose the best eye doctor and know if you're getting a thorough eye exam
- Which are the **best vitamins** you should take to maintain optimal eye health

If you want to be able to enjoy the benefits of good vision as you age, you owe it to yourself and your family to read this report!

Best Regards,

**Dr. Richard Buck** 



# INTRODUCTION

Ask yourself the following question: "Which of my five senses would I least like to lose?"

If you're like the majority of people around the world, you probably answered: "My vision." Indeed our eyesight is so critical to our everyday existence that we often take it for granted. Imagine waking up and not being able to see the alarm clock. Imagine not being able to see your image in the mirror as you style your hair or brush your teeth. Imagine not being able to drive or watch a movie or see a sunset. Imagine not being able to see the brilliant smile of your child or grandchild.

It's a chilling thought isn't it, yet unfortunately blindness occurs to nice people all the time. A study by the American Academy of Ophthalmology states that a person goes blind every five seconds. Think of that - in the time it took you to read this paragraph, someone, somewhere, just went blind.

#### Here are some other sobering statistics:

- More than one million Americans 40 and over are blind from eye disease. An additional 2.3 million are visually impaired. (National Eye Institute & Prevent Blindness America)
- About 45 million people are blind worldwide with an additional 135 million being classified as visually impaired. (American Academy of Ophthalmology)
- Every minute, a child goes blind. (AAO)
- One hundred million people will lose their sight unnecessarily by 2020 if nothing is done. (AAO)

Did you catch that last comment? If nothing is done, one hundred million people will lose their eyesight – their most precious sense – unnecessarily. Therefore obviously something needs to be done – but what? That is precisely why I wrote this report. To provide you with eight easy to implement suggestions you can do today to save your vision and to maintain healthy eyes into your 60's, 70's, 80's and beyond. By putting these seven suggestions to use, I believe you can greatly reduce your chances of becoming blind.



**Dr. Katherine Brown** 

Can I guarantee this? Of course not. But then wearing a safety belt is no guarantee that you won't have a car accident. But since it's been proven that using a safety belt greatly reduces your chances of serious injury in case of an accident, doesn't it make sense to wear one? Why not think of the suggestions in this report in a similar way? They are a form of safety belt for your eyes – a series of easy to do choices that will greatly reduce your chances of going blind.

Just think – if by implementing these seven recommendations into your daily routine, you would see just one more sunset, one more blossoming rose or one more smile of a child, wouldn't it be worth it? Read on and find out about how to keep your vision sharp and your eyes healthy!

# Have Your Eyes Examined Annually



**Dr. Courtney Kessler** 

f course! It seems obvious on the surface that one of the best things you can do to prevent vision loss from eye disease is to have your eyes checked regularly. Many eye diseases such as glaucoma, macular degeneration and diabetic retinopathy can be easily controlled if detected early enough, thereby preventing or limiting any loss of vision. It just makes sense that regular eye examinations would be the number 1 thing you could do to prevent vision loss. And yet still, it's astounding just how few people regularly have their eyes checked.

In a study by the College of Optometrists in Vision Development, it was found that up to 25 percent of school-age children have some form of vision problem that may affect learning, but only 14 percent of children ever receive a comprehensive eye exam. This leaves nearly 10 million children with undetected eye problems.

Even people with known eye problems aren't getting eye exams. A study conducted at Duke University showed that only 70 to 90 percent of patients with glaucoma had a yearly check-up. Glaucoma is an eye disease that can slowly and silently cause blindness over a period of time. These patients often need to be followed at least two to three times a year. And yet a full 10 to 30 percent of them aren't even going to the eye doctor yearly.

Similar numbers were found in patients with macular degeneration and diabetes. Only 65 to 80 percent of patients with macular degeneration have yearly eye exams and only 50 to 60 percent of patients with diabetes have them. Many of these people will very likely become legally blind from their untreated conditions.

The evidence speaks for itself – the number one recommendation is to make sure you have your eyes examined annually!

# Who Should I Go to For My Eye Exam?

There is often much confusion regarding who to see for an eye exam – after all there are three different "O's" that care for eyes in various ways. Who should you choose?

# To answer this question, let's first define who the three "O's" are:

- Optometrists (O.D.'s) A doctor of optometry receives his degree after four years of postgraduate training in a college of optometry. Optometrists are licensed to perform comprehensive eye exams, prescribe glasses and contact lenses and to treat many types of eye disease including conjunctivitis (pink eye or red eye) and glaucoma. Optometrists typically do not perform surgery.
- Instead they receive additional training on understanding and treating the functional aspects of vision – how to help people see the best they can in their day to day lives.
- Ophthalmologists Ophthalmologists are medical doctors (M.D.'s) or osteopaths (D.O.'s) who take a three year residency in eye care after they receive their doctor's degree. In addition to providing comprehensive eye examinations, ophthalmologists are able to perform surgery. Some ophthalmologists go on for additional training and become specialists in certain areas such as retinal or glaucoma treatment.
- Opticians Opticians are professionals specially trained to fit, fabricate and dispense eyeglasses.
  Many states also allow opticians to dispense contact lenses. Opticians do not perform eye examinations.

Which one should you choose – an ophthalmologist or an optometrist? Obviously I may be biased, but I know today's optometrists are well trained and skilled at detecting eye disease. If specialized medical or surgical treatment is ever needed, we will quickly arrange for you to see the right ophthalmologist for the problem.

# Who Should Go For An Eye Exam and How Often?

The easy answer to this question is "Everyone" and **"At least once a year**". Let me take a moment to expand on this.

I believe everyone from the age of 5 and up should have a yearly eye examination. It is difficult to perform a comprehensive eye exam on kids below the age of 5, although this should certainly be considered if there are any concerns such as an eye turn ("crossed eyes" or "wall eye"), squinting, excessive tearing or rubbing of the eyes, or any signs of poor visual development.

Certain conditions such as glaucoma can develop in people as young and old. Since glaucoma is a disease without any symptoms, it is best to check every year to detect and prevent damage.

There is a slogan in the eye care industry that goes, "See Clearly, Check Yearly".

# What Is Done During A Comprehensive Eye Examination?

A comprehensive eye examination performed by an optometrist or ophthalmologist should involve an assessment of two main areas: a visual assessment and an ocular health assessment. A visual assessment evaluates how you are presently seeing and checks for any need for glasses, contact lenses or refractive surgery. The visual assessment would involve the following types of tests:

- Visual Acuity Testing this is where you are asked to read an eye chart. For kids or people with difficulty reading a chart with pictures may be used.
- **Refraction –** here our doctors will assess your need for correction with glasses or contact lenses.
- **Binocular Testing** the doctor will do various tests to probe how well your eyes work together as a team.

The ocular health assessment part of the eye exam does just that – it tests to see how healthy your eyes are, inside and out. Here are some tests your doctor should do:



### **Slit Lamp Examination**

the doctor will examine the front part of your eyes using a special microscope known as a slit lamp. This instrument is used to check for development of cataracts. It can also be used along with special lenses to evaluate the retina.



### Tonometry

a measurement of the intraocular pressure or fluid pressure within the eyeball. An elevated intraocular pressure reading may be a sign of glaucoma. This test may be done using a number of different instruments. One of them is known as a non-contact tonometer or NCT. Here you'll focus on a light and then feel a sudden puff of air against your eye. While the sound and sensation may startle you, don't be afraid – no harm is being done. Other tonometry tests may require the use of an eye drop to anesthetize, or numb, the surface of the eye so you won't feel a thing. Once again, don't worry – the drops wear off quickly.



### Ophthalmoscopy

There the doctor will use various lights to examine the internal structures of the eye and the retina. The doctor may choose to use eye drops to dilate, or widen, your pupils. This allows for a much clearer view of the retina to make absolutely certain that everything is healthy. While the drops will tend to blur your vision and make your eyes a bit light sensitive for a few hours, it is the best way to detect any possible retinal disease. I highly recommend having a dilated eye examination at least every two years.





### **Visual Field Testing**

this is a test to check the sensitivity of your peripheral, or side, vision. This painless and simple test reveals any subtle loss of peripheral vision, some brain tumors, and field defects that may be a sign of diseases like glaucoma.

Our office is efficient enough and is equipped with the most advanced technology to do comprehensive eye exams quickly.

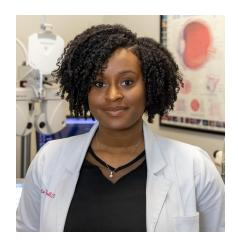
COMMON VISION PROBLEMS CLICKHERE

#### What Diseases Can Be Detected During An Eye Exam?

Shakespeare once wrote that, "The eyes are the window to the soul." It is also true that the eyes can be considered a window to the internal workings of your body. Nowhere else on the body are we able to view actual blood vessels in action like we can when we look at the retina. As such, we can often detect general physical diseases by looking at the eyes.

Check out the following list of eye diseases, followed by a list of systemic diseases, that all can be found during an eye exam:





**Dr. Shermita Mitchell** 

#### **Common Eye Diseases:**

- Cataracts
- Glaucoma
- Macular Degeneration
- Retinal Detachment
- Dry Eye
- Corneal Ulcer

# Systemic Diseases That Can Be Detected During an Eye Exam:

- Diabetes
- Hypertension High Blood Pressure
- Hypercholesterolemia High Cholesterol
- HIV/AIDS
- Multiple Sclerosis
- Graves' Disease
- Herpes Simplex/Herpes Zoster infections

#### Eye Disease Warning Signs

If you experience any of the following symptoms, you really should have your eyes examined quickly.

- Sudden loss of vision in one or both eyes
- Seeing flashes of light in your eyes
- Seeing large numbers of spots or "floaters" in your eyes, especially if the number has increased dramatically recently
- Double vision
- Pain in or around the eyes

#### **SUMMARY**

Recommendation #1 is quite simple to remember – have your eyes, and the eyes of those in your family, checked yearly. This is the first best thing you can do to maintain clear vision and healthy eyes!

### Have A Physical Examination Regularly

he eyes do not exist outside of your body – instead they are an integral part of your body. In order to be healthy and function properly, your eyes depend on all of the other parts of your body to be healthy and to do their jobs as well. If your circulation is poor, your eyes will lack the proper nutrients they need to work. Likewise, if your heart doesn't work well, the blood won't even make it to your eyes!

Having a regular physical exam with your family doctor is critical to keeping your eyes healthy. During your exam, your doctor will be checking for general physical conditions that, if untreated, will not only cause serious health issues, but can cause blindness as well.

In the last chapter, we mentioned some of the physical diseases that can be detected during an eye exam. Here's a brief review:

• Diabetes

2

- Hypertension High Blood Pressure
- Hypercholesterolemia High Cholesterol
- HIV/AIDS
- Multiple Sclerosis
- Graves' Disease
- Herpes Simplex/Herpes Zoster infections
- Carotid Stenosis a narrowing of the carotid artery and a risk factor for strokes

I'd like to take some time to discuss the most potentially devastating of these conditions when it comes to your eyes – diabetes.

Diabetes is a metabolic condition in which the body either does not produce sufficient amounts of insulin or in which the insulin that is present becomes ineffective. Insulin is a hormone produced by special cells in the pancreas. Its primary function is to help trans-



port glucose from our blood stream into each of our billions of individual cells that make up our bodies. Glucose is the basic sugar fuel our cells need to survive. Without the action of insulin it is possible for our cells to literally starve to death surrounded by a blood stream full of sugar.

Over a period of time, this state of high blood sugar causes the blood vessels to swell and become leaky. Fluid and blood can accumulate in the tissues. The fine and delicate blood vessels of the retina are particularly prone to this type of damage, leading to a sight-threatening condition known as diabetic retinopathy.

#### Studies show that someone who has diabetes is 25 times more likely to lose vision than someone who does not have

**diabetes.** My point is that by uncovering any systemic diseases like diabetes early enough and by treating them properly, vision loss and blindness can be prevented for many people. So do yourself – and your eyes – a favor. If you haven't had a check-up with your doctor for a while, go ahead and make an appointment today. In fact, get up and do it now while you're thinking about it! It may be the best thing you do today to help keep your eyes healthy and your vision sharp.

# Eat The Good Stuff!



3

**Dr. Colleen Fischman** 

emember the old joke: "Carrots must be good for your eyes you never saw a rabbit wearing glasses have you?"

Well, in a way, there's a lot of truth to what your mother used to tell you – eat your carrots and vegetables, they are good for your eyes! A healthy diet rich in antioxidants and the right kinds of fat can be instrumental in keeping your vision sharp and your eyes healthy.

Let's take some time to discuss what antioxidants and essential fatty acids are, why they are good for your eyes and how to get the proper amounts in your diet to ensure healthy eyes.





#### Antioxidants

An antioxidant is a substance that prevents oxidation and can guard the body from the damaging effects of free radicals. Free radicals are not escaped terrorists – they are molecules with one or more unpaired electrons. Over time, free radicals can destroy cells and they play a role in many diseases, particularly age-related ones. Eye diseases such as macular degeneration and cataracts have been linked to damage caused by free radicals. By taking in the right types of antioxidants into our bodies through the foods we eat, or through supplementation, we can help stop the formation of free radicals and prevent disease.

There are several different types of antioxidants that can be helpful in preventing eye disease. Let's discuss the important ones.

#### **Vitamin A and Carotenoids**

Vitamin A is an antioxidant that we can get from animal sources such as by eating beef or chicken liver or taking cod liver oil. Carotenoids are simply red and yellow pigments found in plants that are also antioxidants. Some carotenoids, particularly beta-carotene, are converted by our bodies into vitamin A. Vitamin A is essential for the health of our eyes and research is finding that other carotenoids, such as lutein and zeaxanthin, are helpful as well.



Dr. Shermita Mitchell

Vitamin A is a key factor in preventing night blindness. A deficiency in vitamin A can also lead to xerophthalmia, a severe dry eye condition that results in corneal ulcers and blindness. In fact, vitamin A deficiency is one of the leading causes of blindness in developing countries. Vitamin A may also help prevent the formation of cataracts and the development of macular degeneration.

The U.S. Recommended Daily Allowance (RDA) of vitamin A for males age 11+ is 1,000 Retinol Equivalents (RE) and for females age 11+ it is 800 RE. You can convert Retinol Equivalents to International Units (IU) with the following ratios: 1 RE = 10 IU for plant sources and 1 RE = 3.3 IU for animal sources.

If you are a smoker, be sure to take extra vitamin A because tobacco prevents your body from absorbing it. Be careful though – don't get your vitamin A by taking beta-carotene supplements. This has been shown to increase your risk for lung cancer. Instead try to eat more of the foods rich in vitamin A.

Good food sources of Vitamin A include cod liver oil, beef or chicken liver, carrots, sweet potatoes, kale, butternut squash, and sweet red peppers. Note when it comes to vegetables it is best to consume them raw or uncooked if possible. Cooking will tend to decrease the levels of nutrients as heat can destroy vitamin A and beta-carotene. Also, it's best to select fresh foods. If these are unavailable, go for the frozen variety over the canned. Once again the heat of the canning process can leach out much of the nutritional value of the food.



#### Lutein and Zeaxanthin

Lutein and Zeaxanthin are carotenoid antioxidants found in leafy green vegetables such as spinach, kale and collard greens. They are also found in yellow and orange fruits and vegetables such as corn. As opposed to vitamin A and beta-carotene, cooked vegetables are actually better sources of lutein and zeaxanthin as the heat from cooking will break down the food's cellular walls, releasing the lutein and zeaxanthin.

Studies have shown that lutein and zeaxanthin are beneficial in preventing cataract formation and may reduce the risk of developing macular degeneration. There is currently no US RDA for lutein or zeaxanthin, but they are essential as they cannot be manufactured by your body.

#### Vitamin C

Studies show that Vitamin C is also helpful in reducing the risk of cataracts and macular degeneration as well as preventing and alleviating glaucoma.

The US RDA for vitamin C is 60 milligrams for both men and women. This is a minimum necessity, as not only are our bodies unable to make vitamin C, we can't store it either. You should also consider taking additional vitamin C if you smoke, drink or have diabetes.

Vitamin C is found in fruits, berries, tropical fruits, leafy, green vegetables and potatoes. Foods rich in vitamin C include sweet red peppers, kale, broccoli, sweet green peppers, strawberries, oranges, cantaloupe, grapefruit, mangoes and raspberries. Once again, it is best to consume these fruits and vegetables raw if possible as cooking will tend to decrease the vitamin C content. Also, light is destructive to vitamin C, so choose orange or fruit juices in cartons as opposed to clear glass jugs. Finally, choose fresh fruits and vegetables if possible over frozen or canned.

#### **Bioflavonoids**

Bioflavonoids are antioxidants that give certain foods their deep colors. Bilberry is an example of a food that contains bioflavonoids. While not proven, there is anecdotal evidence to suggest that bilberry can help improve your night vision. Bioflavonoids also help your body absorb vitamin C.

Many of the foods that contain vitamin C are also excellent sources of bioflavonoids. In addition, foods such as cherries, grapes, plums and buckwheat are good sources of bioflavonoids.





**Dr. David Halkiades** 

#### Vitamin E

Vitamin E is an antioxidant shown to be helpful in preventing the development of cataracts and macular degeneration. The US RDA for vitamin E is 10 milligrams if you are a male age 11 and up; 8 milligrams if you are a female age 11 and up. If you are a smoker, remember your body needs additional vitamin E.

The best source of vitamin E can be summed up in one word: nuts. Foods such as sunflower seeds, almonds, hazelnuts, peanuts and mangoes are all excellent sources of vitamin E.

#### **Minerals**

Minerals are essential to your health as they help your body absorb antioxidants. Zinc and selenium are two minerals of particular interest in eye care because studies show they are beneficial in preventing macular degeneration.

Zinc helps your body absorb vitamin A and also helps rid your body of dangerous free radicals. Oysters, hamburgers, wheat and nuts are good sources of zinc.

Selenium helps your body absorb vitamin E. Brazil nuts, yeast and oysters are good sources of selenium.

#### Essential Fatty Acids - Omega 3 and Omega 6

It may seem strange to you to think of "fat" as "essential" to your health, but it's true – fatty acids are the components your body requires to create the fat it needs to survive and thrive.

Polyunsaturated fats are made up of two types of essential fatty acids – omega-3 fatty acids and omega-6 fatty acids. The main omega-3 is alpha-linoleic acid (LNA) and its main derivatives are eicosapentaeonic acid (EPA) and docosahexaeonic acid (DHA). The main omega-6 fatty acid is linoleic acid (LA). Linoleic acid also has certain derivatives.


The main trouble for our health comes not necessarily from the levels of essential fatty acids we consume, but from the ratio of omega-3 fatty acids to omega-6. Both are essential, but if we have too much of one and not enough of the other, problems can occur. Unfortunately, this is a problem we all face as our Western diet tends to be too high in omega-6 and not high enough in omega-3. The ideal ratio of omega-6 to omega-3 ranges from 1:1 to 4:1, yet most of us tend to have ratios between 20:1 to 30:1.

In our eyes, it has been shown that too much omega-6 in our diet can lead to macular degeneration. By increasing our intake of omega-3 (as well as reducing our level of omega-6) we can eliminate this risk. This is not to say omega-6 is bad for your eyes. In the right balance, omega-3's and omega-6's are helpful in preventing and alleviating dry eye syndrome. They are also beneficial in regulating the eye's intraocular pressure.

To help balance your ratio of omega-3's and omega-6, it is recommended to consume more food rich in omega-3 and to decrease our intake of omega-6. The best source of omega-3 fatty acids is cold-water fish such as salmon, mackerel, rainbow trout tuna and sardines. If you don't like fish, you could try taking fish oil supplements.

It's also important to remember as you increase your consumption of fish oils that you should also increase your consumption of vitamin E and the other antioxidants. Fish oils tend to release free radicals, which can be taken care of by increased antioxidant levels.

The best way to decrease your omega-6 levels is by making better choices. Our main source of omega-6 fatty acids is from vegetable oils used in cooking. If you typically cook with corn oil, you're receiving 58 grams of omega-6 fatty acids in every 100 gram serving. By simply switching to olive oil, you can reduce that to only 7.9 grams of omega-6 per 100 gram serving.



Dr. Andrew Clarke

The bottom line for healthy eyes is to try to get enough of these nutrients through the following foods:

- Vitamin A cod liver oil, liver, carrots, sweet potatoes, butternut squash
- Lutein and Zeaxanthin spinach, kale, collard greens
- Vitamin C sweet peppers, kale, strawberries, broccoli, oranges, cantaloupe
- Bioflavonoids citrus fruits, cherries, grapes, plums
- Vitamin E sunflower seeds, almonds, hazelnuts, peanuts
- Selenium brazil nuts, yeast, seafood
- Zinc oysters, hamburgers, wheat, nuts
- Essential Fatty Acids cold water fish such as salmon, mackerel, trout and tuna

If you have trouble including all these in your diet, or if you want to make sure you're getting enough, go ahead and add a good quality multivitamin with minerals and lutein.



**Dr Sears Anti-aging** 

# **Quit Smoking!**

K, OK – for you smokers, I know you've heard all this before so I won't beat this point to death. I also know just how hard it is to quit smoking. I have watched many friends struggle to break the habit and I realize just how powerful of an addiction it can be. But I would be remiss if I didn't include the warning in this report.

In addition to all the other devastating health effects of smoking, particularly increased risk of life-threatening cancer, smoking increases your risks of developing a variety of eye diseases such as cataracts, glaucoma, dry eye syndrome and macular degeneration and night blindness.

A recent study in Archives of Ophthalmology shows that smoking can increase your risk of developing wet macular degeneration by 2 percent. While this may not seem like much, keep in mind that the wet form of macular degeneration is the most devastating type of macular degeneration you could have. It results in severe bleeding within the retina and can quickly lead to irreversible legal blindness.





In addition, smoking makes it more difficult for us as eye doctors to help you prevent macular degeneration from happening in the first place. If you remember from the last chapter, vitamin A is essential to keep the eyes healthy, but by taking beta-carotene, smokers increase their risk of developing lung cancer in the process.

OK, so enough preaching. You know smoking isn't good for you in a variety of ways. Why not try to give it up once and for all? Do it for yourself, your body and your eyes. Do it for those who love you.

# **Exercise Regularly**




5

Dr. Alexis Grykco

e all know that exercise is essential to our good health. Exercise helps you sleep better, it improves your resistance to fight infections, it helps your brain work better, it prevents depression and it lowers your risk for developing diseases like cancer, heart disease and diabetes. In regard to your eyes, exercise can also help prevent macular degeneration and glaucoma.

Unfortunately, many of us are probably not getting enough exercise. I know this because studies show that being overweight is becoming an epidemic in this country.

In a study published in the Journal of the American Medical Association in October 2002, researchers found that 64.5% of the American population is overweight. This is up from 55.9% in a survey done 5 years earlier. In addition, 30.5% of the population is considered to be clinically obese.



The problem is not limited to adults. In the US, about 11% of our kids are considered obese and another 14% are overweight. Compare these numbers to kids in China, where only 3.6% of kids are obese and 3.4% overweight.

The trouble with these numbers lies in what results from being overweight. It is suggested that in the US, obesity causes at least 300,000 excess deaths. Health care costs of American obese adults amount to \$100 billion dollars.

Studies find that people who are obese are more than seven times as likely to be diagnosed with diabetes, more than six times as likely to have high blood pressure and four times more likely to have arthritis when compared to people with normal weight.

From an eye doctor's perspective, I am particularly worried about the growing epidemic of diabetes in this country. Right now, there are 16 million Americans with pre-diabetes. This is in addition to 17 million Americans that have full-blown diabetes. This equates to 12 percent of the population. This means that 12 percent of the population of this country is at greater risk of blindness because of the potential for diabetic retinopathy.





### What Can Be Done?

The best way to limit your risk of developing diabetes as well as other the other conditions we discussed above would be to maintain a healthy weight. Even if you already have diabetes or high blood pressure or any of these other conditions, you can make your condition infinitely easier to manage by keeping your weight under control.

How do we do this? Simple. Proper diet and exercise.

We discussed diet earlier, but let me add one other point, particularly if you are concerned about diabetes. One of the best ways to control your weight is by replacing many of the grain carbohydrates you eat with green vegetables.

Eating too many carbohydrates causes your body's insulin levels to rise. This sends a hormonal message to your body's cells, essentially telling them that there's plenty of food, so don't bother burning any fat. In fact, go ahead and store even more, just in case we need it. Therefore excessive carbohydrates not only make you fat, they make you stay fat. Limiting your sugar intake can be crucial in helping you lose weight.

The next key to maintain healthy weight is exercise. Here are some quick points to keep in mind regarding exercise:

- Some is better than none I know how hard it is to start an exercise program, but please realize how critical it can be to your health. As Nike says, "Just do it!"
- Be Consistent Try to exercise a minimum of 30 minutes a day. Some experts recommend 60 minutes a day, but this can be split into two 30-minute sessions.
- Start With Walking If you are overweight, walking is an excellent way to start exercising as it is low risk and inexpensive. Just remember to keep increasing the intensity of your workouts as you progress, otherwise your walks may not be as beneficial.
- Increase Your Intensity Frequently As mentioned, you'll get the most health benefits from your exercise by keeping up the intensity. If you don't want to bother with a heart-rate monitor or measure your pulse, remember this rule of thumb: Work out hard enough that you have some difficulty carrying on a conversation. If you can talk easily, work harder. If you can't talk at all, cut back a little bit.

Remember that your eyes are part of your whole body. Do what it takes to keep your body healthy and your eyes will follow suit!

# **Protect Your Eyes From Injury**

Consider the following sobering statistics:

- Each business day, more than 2,000 US workers experience job-related eye injuries. Ten to twenty percent of these injuries result in temporary or permanent vision loss. Ninety percent of the injuries could have been prevented by the use of protective eyewear. – Prevent Blindness America, February 2004
- In 2000, there were more than 42,000 eye injuries from sports or recreation in the United States. Seventy percent of these injuries involved people younger than 25. The use of protective eyewear would have reduced the chance of significant eye injury by at least 90 percent. – American Academy of Ophthalmology and American Academy of Pediatrics, March 2004
- About 30 percent of the more than 9,000 fireworks related injuries seen each year in emergency rooms are eye injuries. About 25 percent of these eye injuries result in permanent loss of vision or blindness.





The message from these statistics is clear. If we truly value our eyes and vision as much as we say we do, we must take the appropriate steps to protect them, especially when participating in risky activities. Let's take some time to talk about the best ways to protect our eyes on the job and off.

#### **Safety Glasses**

If you work with power tools of any kind, from saws to sanders, you need protective eyewear. Even when using a hammer, it's a good idea to wear safety glasses for the odd time when a glancing blow sends a nail flying. Ideally, your safety eyewear should include side shields to prevent debris from hitting your eyes from the side.

Protective eyewear can be as simple and inexpensive as a pair of goggles or shields that fit over your own glasses. These can be purchased at your local hardware or home improvement store. However, if you work with power tools a lot, you may wish to invest in a pair of specially fitted safety glasses made with polycarbonate lenses. These can be made by your eye care professional. They can even incorporate your own prescription to give you clear, comfortable vision as well as safety.

To qualify as true safety glasses, the frame and lenses must pass a strict set of criteria set forth by the Occupational Safety and Health Administration (OSHA) known as ANSI standards. The frames must be sturdier than standard "dress" eyeglass frames and the lenses must pass a "drop ball" test. In this test, a small metal ball is dropped onto the lens from a specified height. The lens must survive impact without any chipping or cracking. If your work requires using power tools or machinery, or if you work in an area with any kind airborne particles or noxious chemicals, your employer needs to provide safety eyewear for you. They may even provide prescription safety glasses for you, so be sure to check with your employer. But no matter what type of protective eyewear you choose, the most important thing is that you wear it!

#### **Protective Sports Eyewear**

While on the surface, games such as tennis, racquetball, and baseball seem relatively risk-free for the eyes, the truth is actually the opposite. These sports all involve balls that travel at speeds often in excess of 60 mph. Even a sport like basketball can be dangerous, not because of the ball, but because of swinging elbows and hands. It's not hard to imagine how an eye can be poked or scratched while players jump for a rebound.

Fortunately, the use of protective sports eyewear is on the rise and is even being considered a necessary part of the game by kids and coaches. Helmets with cages or visors are now required equipment for kids in a sport like hockey, where amazingly many NHL professionals still foolishly put their eyes at risk without them.

In addition to providing essential protection, sports eyewear can also incorporate the player's prescription. This is valuable in maximizing visual performance during play.

Sports goggles are made in a wide variety of shapes and sizes and are often specialized for a particular sport. Many are designed to be worn under a helmet if needed. Like safety glasses, the lenses in sports goggles are made of a tough, durable material called polycarbonate and are usually treated with a scratch-resistant coating.

In an era when more than 42,000 sports-related eye injuries are occurring each year, don't let yourself or your child be one of them. Make the investment in the proper safety eyewear for your sport.

#### **Sunglasses**

Believe it or not, sunglasses can be considered a form of protective eyewear. They protect your eyes from the harmful effects of the sun's ultraviolet (UV) radiation.

UV rays are an invisible part of the sun's radiation spectrum. There are three types of UV radiation: UVA, UVB and UVC. UVC is no problem as it is absorbed by the atmosphere. UVA rays are absorbed by the lens of the eye, but there is no documented evidence of any resulting disease because of this. UVB radiation, though, is of greater concern to the eyes.



UVB rays are the ones that cause sunburn and can damage the eyes. When combined with cold wind and snow, UVB rays cause snow blindness, a temporary but painful condition of corneal inflammation. Some experts also believe that UVB radiation may play a part in cataract formation.

To protect your eyes from these UV rays, I recommend you wear a pair of quality sunglasses. Good sunglasses usually have a label that states how much UV light they'll block. To provide the best protection for your eyes, look for sunglasses that block at least 98% of the UVA and UVB rays.

#### **Other Potential Eye Hazards:**

#### Air Bags

Trauma to the eye and eye socket can occur during air bag deployment in an auto accident. While this doesn't mean you should deactivate your air bag – it will probably save your life in case of an accident – there are some things you can do to minimize the risk of eye injury:

- Always wear your seat belt and don't sit too close to the air bag.
- If the car has a side air bag, don't rest your head on the door.
- Never let children sit near a front airbag keep them in the back seat with their seatbelts on.

#### **Laser Pointers**

Yes, it is possible for a laser to damage your eyes. While unlikely, retinal damage can occur from staring too long at a laser pointer or at a laser gun sight, so why risk it?

#### **Champagne Corks**

A flying champagne cork can travel with enough velocity to rupture an eyeball or cause a retinal detachment. To avoid ruining your next New Year's Party with an accidental eye injury, point the bottle away from yourself and others and place a towel over the top while popping open the bottle of bubbly.

#### Paintball

A study in the journal Pediatrics reported that there were more than 1,200 paintball related eye injuries in the year 2000 and more than 40 percent of these occurred in children. To avoid this risk, never take off your head shield when you're on the playing area, even if the game is over.

#### Lawn Mowing

Yes, even the Saturday afternoon American pastime of cutting the grass is not without risk. Rocks or wood chips can become dangerous projectiles when picked up by the blades of a lawn mower or other garden tool. Don't forget to wear your goggles.

Also remember to be careful when using bungee cords, household chemicals, or fireworks. Any and all of these have been the cause of eye injuries. Use common sense, wear your protective eyewear and save your sight!



# **Protect Your Eyes From Eyestrain**

et's face it – while today's technology has improved our lives in amazing ways, it also tends to put a greater strain on our eyes. In the old days (all of 15 to 20 years ago!), too much reading and paperwork was our main problem. This problem was easily solved through the use of reading glasses, proper lighting and recommended rest breaks. Today's technology, however – from computers to the proliferation of cell phones and personal data assistants (PDA's) – has created a whole new set of challenges for our eyes.

Recent data indicates that about 175 million Americans currently use computers and about 70 to 75 percent of them report some form of eye or vision problem. These symptoms will range from visual blur to dryness to headaches. While none of the problems may be sight threatening, they certainly are an inconvenience and limit our productivity. I'd like to devote this chapter to giving you some helpful hints on how to prevent eyestrain on or off the job, particularly if you use a computer.

# Consider the need for reading and/or computer glasses

Computers in particular can cause vision problems because we are asking our eyes to remain focused on pixel-generated images – images that are constantly flickering. While this flickering may appear imperceptible, it forces our eyes to focus and refocus thousands of times during the work day. This can certainly cause symptoms of eyestrain.

If you are experiencing difficulty with your eyes after prolonged close work or computer work, be sure to mention your symptoms to your eye doctor during your eye exam (see recommendation #1). Your doctor may wish to prescribe special glasses to help your eyes deal with these demanding visual tasks.



#### Use proper lighting

Eyestrain may result from lighting that is actually too bright or from too much light coming in from the outside. While bright lighting is helpful for reading, it can cause trouble when using the computer. You'll actually want the ambient lighting to be about half of what it normally is when you use a computer. If you're noticing some eyestrain when you use the computer, try turning off or dimming some of the lights and pulling down the blinds or shades on the windows.

#### Minimize glare

Reflections off the computer screen or off the walls can also cause eyestrain. Consider placing an anti-glare shield on your monitor and follow the recommendations to lower the ambient lighting as noted above. If the paint on your walls in your office or den is a bright glossy white, think about switching to a darker color in a matte finish.

#### **Blink more often**

When we work on the computer or read, we actually have a tendency to stare – we blink about five times less than normal. This leads to excessive dryness of the eyes and irritation. Dry Eye Syndrome. Also, many of our offices are dry environments to begin with which can make the problem even worse. Try to take a blinking break about every 30 minutes: Blink your eyes very slowly, as if you were going to sleep, about 10 times. For severe dryness symptoms, consider using an over-the-counter artificial tears eye drop as needed. Avoid using the "gets-the-red-out" drops as these are not formulated for long term use.

#### Take rest breaks

In addition to your blinking breaks, give your eyes a focusing break about every 30 minutes by looking away into the distance either down a long hallway or out the window. Do this for about 10 seconds. You may also want to get up and stretch or walk around to prevent muscle or back aches.

#### Modify your workstation

Choose a good quality chair and be sure to set your chair, keyboard and monitor at a height that is just right for you. If you need to work from written copy, think about getting a copy stand that can mount on the side of your screen – this will allow you to quickly scan your eyes from the copy to the screen without having to move your head a lot. Also, use an adjustable desk lamp to be able to aim the light just onto the copy, not into your eyes or on the screen.

By following these simple suggestions, you'll make your work much less stressful on your eyes and, as a result, you'll be much more productive!



Call Us For An Appointment!

Or click the appropriate office below schedule your appointment.







#### Winchester 752-1551

Poplar 683-1796

Wolfcreek 384-9259

What To Bring - (If Applicable)

» Both Vision & Medical Insurance Cards

(Please note we are a full service eye care facility)

- » Any glasses you are currently wearing
- » Any contact lenses you are currently wearing
- » List of any medications you are curren

### 24 Hour Cancellation Policy

Please inform us at least 24 hours prior to your visit if you need to cancel or reschedule your appointment. This allows us to fill your appointment slot with someone else in need of our care. Thank you very much for your kind consideration

Be sure to ask us about discounts on annual supply of contacts.

Master Eye Associates Map

DAILIES TOTAL ONE MULTIFOCAL CONTACTS

**AirOptix Colors Contacts** 

### Thank You for Reading This Special Report!



#### Dear Friend,

I'd like to personally thank you for taking the time to read this special educational report. I know you now have much of the information you need to help protect your most precious sense – your eyesight. Now all that's left to do is for you to take action.

If you haven't had an eye exam in a while, I know that would be a great place to start and I'd appreciate it if you would consider our offices for your eye care needs. You see, as an optometrist, I have helped many people obtain high definition vision. I also help people achieve crystal-clear vision with a pair of custom-fit, comfortable contact lenses or determine if they are a good candidate for the new laser refractive surgery procedures you may have heard about. Best of all, I offer my patients the peace of mind of knowing that their eyes are being well cared for.

So if you or someone you love is ready to take that first step toward keeping your vision sharp and your eyes healthy – now is the time to act. Please call or text: :

Wolfcreek: 901-384-9259, Poplar Ave: 901-683-1796 or Winchester 904-752-1551 and schedule an appointment. Or if you have any other questions, we will be happy to answer them for you.

Thank you again for reading our special report. I look forward to seeing you in the near future!

Sincerely, Dr. Richard C. Buck